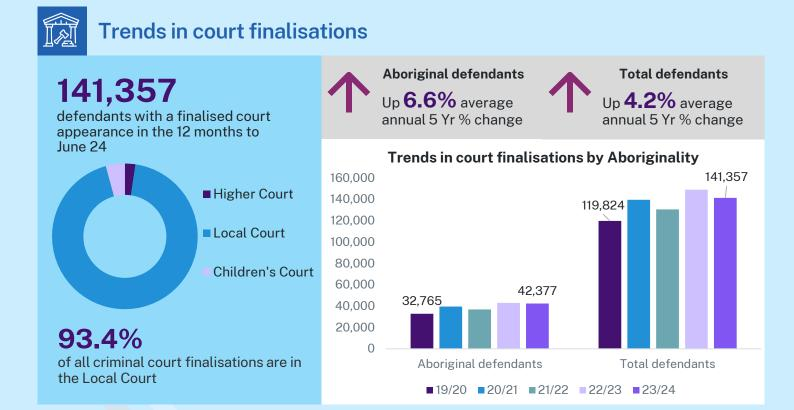
# PROGRESSION THROUGH THE NSW CRIMINAL COURT SYSTEM

July 2019 to June 2024



## Bail refusal

## 8.3%

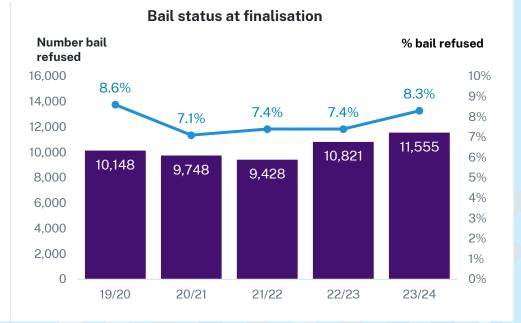
of defendants are bail refused at finalisation

The number and proportion of defendants bail refused at time of court finalisation has increased in the last 2 years to June 2024

Past 2 years

Number Rate

↑734 **↑0.9**<sub>p.p.</sub>





## PROGRESSION THROUGH THE NSW CRIMINAL COURT SYSTEM

#### July 2019 to June 2024



### 141,357 defendants with a finalised

court appearance in the 12 months to June 24

### • **87**%

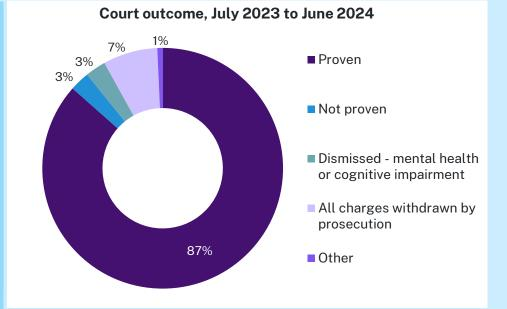
had a proven charge

### • 7%

were withdrawn by the prosecution



### Offence types



#### Top 10 offence types\*, July 2023 to June 2024

Traffic and vehicle regulatory offences 39,317 22.918 Acts intended to cause injury Offences against justice procedures 16,098 Illicit drug offences 10.662 Theft and related offences 9,077 Public order offences 4.592 3,809 Property damage 3,335 Weapons offences Dangerous or negligent acts 2,961 Fraud 2.710

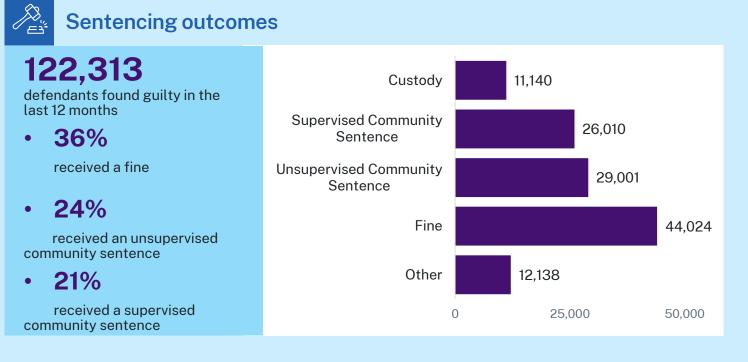
\*Defendants found guilty by principal offence (ANZSOC division).

bocsar.nsw.gov.au

#### 123000

## **PROGRESSION THROUGH THE NSW CRIMINAL COURT SYSTEM**

July 2019 to June 2024

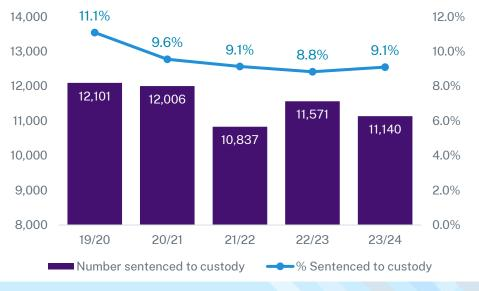


#### Custodial sentences ΙĿ

% of defendants found guilty received a custodial sentence in the 12 months to June 2024 (11,140) fallen by **2.0p.p** in the past 5 yrs

The proportion of defendants receiving a custodial sentence has

Number and proportion of proven court appearances where the defendant received a custodial sentence



**OVID** Impact

At various points between 2020 and 2021. routine court operations were suspended or interrupted to protect the safety of court users. These changes reduced the number of matters that were able to be finalised in 2020 and 2021, particularly in the Local Court. Court operations were largely uninterrupted in 2022.